

Adaptive and Semantic Predictions Model for Anomaly Detection in IoT Network Using Machine Learning

R Kingsly Stephen, R Dakshan, Y Vinay Varma and R Sharanraj

EasyChair preprints are intended for rapid dissemination of research results and are integrated with the rest of EasyChair.

Adaptive and Semantic Predictions Model for Anomaly Detection in IoT Network using Machine Learning

R Kingsly Stephen¹, Dakshan R², Vinay Varma Y³, Sharanraj R⁴

¹Assistant Professor, ^{2,3,4} Student Department of Computer Science Engineering, SRM Institute of Science and Technology, Ramapuram

Abstract- Adaptive and Sematic Prediction Model for Anomaly Detection in IoT Network using Machine Language is a widespread problem throughout the Iot paradigm. Through the increased use of IoT infrastructure in each sector, the hazards and vulnerabilities in these platforms are increasing in lockstep. Denial of Service, Data Type Probing, Malicious Control, Malicious Operation, Scan, Spying and Wrong Setup are the profound assaults and discrepancies of this kind might lead to IoT framework failure. Therefore, in this document, the results of a few AI models were compared to the ability to accurately predict attacks and anomalies on IoT frameworks. The AI (ML) calculations that have been utilized here are LR, SVM, RF, DT and ANN The assessment measurements utilized in the correlation of execution are exactness, accuracy, review and the f1 score. For DT, RF, and ANN, the framework achieved 99.4 percent test exactness. However, these procedures have similar exactness, different measurements demonstrate that the overall performance and exactness way up to the mark with RF model.

Keywords- Logistic Regression (LR), Support Vector Machine (SVM), Decision Tree (DT), Random Forest (RF), and Artificial Neural Network (ANN).

I. INTRODUCTION

IoT models are getting more intricate as the IoT based network architecture grows in popularity and scale. Information-driven frameworks are becoming more common, and this is leading to a greater focus on applying Machine Learning and IoT to applications. IoT and AI-based strategies are being applied in practically every integral part of our civilization existence. In medicine, the presentation of AI is required for Electrocardiogram translation, X-Ray infection detection, design discovery in genetic data, a mechanized obsessive framework for sickness localization, and mind cue exhibiting this large number of complicated duties. The usage of AI techniques may also be used to the aviation industry. Whirlpool current testing is a perplexing assignment utilized in airplane businesses for figuring out deserts. IoT administrations, in addition to AI, are used in these fields. The increasing complexity of IoT foundations is exposing undesired flaws in their frameworks. Security flaws and oddities in IoT devices have grown commonplace these days.

IoT devices transfer information over a remote means, rendering them a more attractive target for an assault. In a

localized organization, a normal correspondence assault is restricted to regional hubs or tiny integral space. On the other hand, an attack on an IoT gateway covers a larger region and has far-reaching consequences for IoT targets.

Due to this, having a solid IoT foundation is critical for preventing cybercrime. The security measures in place have grown vulnerable to the weaknesses of IoT devices. For certain partners and business visionaries, information is the cash for their business. For the public authority and some private office, a few information is grouped and secret. Due to flaws in IoT hubs, an adversary may use a secondary route to get sensitive information from any important organization.

There are a few paltry strategies to tackle the issues as referenced previously. In signature-based strategy, assaults and irregularity are recently put away in a data set. Also, the framework is verified against the information base after specified periods of time. Be that as it may, this procedure produces upward in handling, and it is helpless against obscure dangers. Using an information examination-based method has the benefit of being quicker than other systems and capable of solving difficulties created by unforeseen dangers. As a result, information investigation-based tactics are used in this study.

This framework intends to create a smart, resilient, and stable IoT platform that can detect its own flaws, defend itself from all types of digital threats, and recover organically from cyberattacks. Using Machine Learning, we propose a method to identify and protect the system in cases of strange behaviour. For this undertaking, a few AI classifiers have been taken advantage of. This paper is also notable in making an attempt to illustrate how a simple model such as Random Forest or Decision Tree can be as effective at discovering irregularities as a complex organization such as ANN.

II. EXISTING SYSTEMS

In the domain of IoT, there are already a number of comparable studies. Researchers have been working in this sector. Liu et al. [16] proposed a detector for On and Offattacks by a rogue network node in an industrial IoT site. They meant that a rogue node may attack an IoT network when it is in an active or On state. Furthermore, the IoT network functions properly while the rogue node is inactive or offstate. The system was built using a light probe routing approach with the

calculation of each neighbour node's trust estimation for anomaly detection. Kozik et al. [17] introduced a cloud-based classification-based assault detection service. An Extreme Learning Machines (ELM) is utilised on the false Netflow structured data in this article, which is scalable on the Apache Spark cloud platform. These Netflow-formatted data came from an IoT network. Scanning, command and control, and an infected host are three important situations in IoT systems that are being studied. For these cases, the best accuracy values were determined to be 0.99, 0.76, and 0.95, respectively. Xiaoxu Liu, Haoye Lu and Amiya Nayak [3], they suggested a modified Transformer model that expected to spot SMS spam in this study, performed well in reviews resulted in an unambiguous F1-Score. Greeshma Lingam, Rashmi Ranjan Rout, D. V. L. N. Somayajulu and Soumya K. Ghosh [5] They explore the social style of behaving of customer (or member) in the Joketer domain in this piece by looking at clients' worldly behaviour highlights. To more accurately detect social spam bots, a P-DQL computation is presented, which uses the Q-esteem updating technique to determine the optimal local and global activity arrangement. In order to limit junk, they also advocate employing a SIU-ICD analysis to determine the important users and connections inside the Twitter organisation. Jaeun Choi and Chunmi Jeon [1], this paper proposed a refined structure in which specialists and AI calculations work together to identify spam tweets actually. Because a large number of common tweets may be Itered out by the cost-based AI channel in the rest stage, the master's role is reduced. A thorough explanation of a smart home system that used a deep learning technology to identify security breaches. In [18], the Dense Random Neural Network (DRNN) [19] was presented. In a basic IoT site, they mostly discussed Denial of Service and Denial of Sleep attacks. Pahl et al. [20] principally developed an IoT microservice anomaly detection and firewall for IoT sites. Clustering techniques such as K-Means and BIRCH [21] were developed for different microservices in this research. If the centroid of two clusters was within three times the standard deviation distance, they were clustered together. The cluster model was updated using a web - based learning technique. When these techniques have been used, the system's overall accuracy is 96.3 percent. The application of fog-to-things architecture to detect assaults was investigated by Diro et al. [22]. The authors of the paper performed a comparative study of a deep and shallow neural network using an open-source dataset. The project's primary purpose was to find four distinct sorts of assaults and abnormalities. The system has a DNN model accuracy of 98.27% and a shallow neural network model accuracy of 96.75 percent for four classes.

III. COLLECTION AND DESCRIPTION OF DATASETS

Kaggle provided the open-source dataset. DS2OS has been implemented to create virtual IoT environments. Their architecture consists of a collection of small services that communicate with one another using the MQTT protocol. A total of 357-952 examples and 13 elements are included in this dataset. We found 347,935 data points in the dataset which are normal and 10,017 data points which are anomalous. The Table 1 presents 13 features. Highlights in the portrayed dataset are all object types, with the exception of the timestamp, which is an int64.

SI No	Features	Data Type
1	Source ID	Nominal
2	Source Address	Nominal
3	Source Type	Nominal
4	Source Location	Nominal
5	Destination Service Address	Nominal
6	Destination Service Type	Nominal
7	Destination Location	Nominal
8	Accessed Node Address	Nominal
9	Accessed Node Type	Nominal
10	Operation	Nominal
11	Value	Continuous
12	Timestamp	Discrete
13	Normality	Nominal

Tab 1 Features Description

A. Considered Attacks

IoT frameworks are powerless against network, physical, and application assaults as well as security spillage, including objects, services, and networks. These assaults are introduced in Tab 2. We should examine a portion of the assault situations sent off by the aggressors.

Attacks	Frquency	% of Total	% of Anamolous
	Count	Data	Data
Denial of Service	5780	1.61%	57.70%
Data Type Probing	342	0.09%	3.41%
Malicious Control	889	0.24%	8.87%
Malicious Operation	805	0.22%	8.03%
Scan	1547	0.43%	15.44%
Spying	532	0.14%	5.31%
Wrong Setup	122	0.03%	1.21%

Tab 2 Recurrence appropriation of thought about assaults

- Denial of Service (DoS): A large volume of unsolicited traffic originating from a single source or receiver causes a DoS attack. The attacker sends an excessive quantity of ambiguous bundles to flood out the target and make its administrations inaccessible to other administrations.
- Data Type Probing (D.P): Throughout this instance, the malicious hub assembles data of a different sort than that which was intended.
- Malicious Control (M.C): In rare circumstances, the adversary may get a legal meeting key or intercept network communications via programming flaws. Along these lines, noxious one has some control over the entire framework.
- Malicious Operation (M.O): Malicious operations are almost often the result of malware. Malware denotes fictitious movement that diverts attention away from the primary action. This malicious conduct has the potential to harm Gadget's exhibits.
- Scan (SC): Information is sometimes obtained via equipment by inspecting the framework, and information might be damaged as a result of this contact.
- Spying (SP): The attacker takes advantage of the framework's flaws and uses an indirect access route to gain access to the system and extract valuable data by spying. They may have complete control over information, causing major disruptions to the whole system.
- Wrong Setup (W.S): Some unfavourable framework layout may also cause the data to be disrupted.
- Normal (NL): On the odd event that the data is completely accurate and exact, it is referred to be normal data.

IV. SYSTEM MODULES AND ARCHITECTURE

The overall system is made up of many free cycles. An architecture diagram depicts a framework's overall architecture. This system's fundamental activity is dataset collection and data perception. The dataset was obtained and observed attentively throughout this contact in order to determine the types of information. The dataset was also subjected to information preprocessing. Cleaning and representation of data, as well as designing and vectorization stages, are all part of the information pre-processing process. These methods were used to convert the data into include vectors. These constituent matrices (i.e., vectors) were then separated in a 4:1 ratio into the preparation and examining sets. The preparation set was employed in Supervised Learning, and the model equation was generated utilising an advancement strategy. frameworks used in this study used various development methodologies. Coordinate plummet was used in Logistic Regression. The slope plummet approach was used by SVM and ANN. The enhancer isn't employed in DT as well as for RF, since they're non-parametric models. In comparison to the testing set that used various evaluation metrics, the final model was considered.

The advanced world is totally reliant upon the shrewd gadgets. The data recovered from these gadgets ought to be sans spam. The data recovery from different IoT gadgets is a major test since it is gathered from different spaces. Because there are so many devices connected to the Internet of Things, a massive amount of data with heterogeneity and variety is generated. This data is referred to as Internet of Things data. IoT data consists of several aspects such as continuous, multi-source, rich, and insufficient data.

The proficiency IoT information increments, whenever put away, handled and recovered in a proficient way. This proposition expects to diminish the event of spam from these gadgets as characterized by:

$$\min P(s) = \aleph - \vec{s}$$

In the above equation, \aleph alludes to the assortment of data. \vec{s} is the vector of spam related data, \aleph is subtracted to reduce the probability of receiving spam data from IoT devices.

A. Project Modules

Module 1: Data Collection and Pre-Processing

Gathering the information needed for investigation is the first phase of any mining strategy. As the first step in preparing data for subsequent processing, data cleaning plays a significant role in pre-processing. Data Transformation steps considers change of gathered information into an exceptional arrangement that proper for mining procedure. Typically, downloaded dataset contains unstructured, boisterous and unimportant information. To make this information appropriate for design mining and example investigation it must be gone through data pre-processing stage. As well as reducing the size of the dataset, pre-processing works on the nature of information.

Module 2: Data Pre-Processing

True data, for the most part, has noises, missing properties, and may be in an improper structure which can be indirectly utilised in AI applications. This is very essential for removing unwanted information and preparing it for use in an AI system, as well as boosting the accuracy and effectiveness of

an AI model. The majority of datasets are insufficient, contradictory, incorrect (appears to contain errors or abnormalities), and usually need clear distinctive qualities/patterns. This is where data pre-processing comes in to help with cleaning, designing, and putting together the raw data, thus preparing it for Machine Learning models.

Module 3: Ensemble Training

In Ensemble Methods, a few models are consolidated into one ideal predictive model. Random Forest Models can be considered BAGGing. While choosing where to part and how to decide, BAGGed Decision Trees have the full removal of elements to browse. Consequently, albeit the bootstrapped tests might be marginally unique, the information is generally going to sever at similar highlights all through each model. In opposite, Random Forest models choose where to part founded on an arbitrary determination of elements. In contrast to dividing at the same point at every hub, Random Forest models separate at different points on the grounds that each tree's elements will differ. This degree of separation gives a more prominent gathering to total over, consequently delivering a more precise indicator.

We utilized different AI and Profound learning models to analyze, order and predict the anomaly. We utilize insightful information mining procedures to figure precise results. Many examinations have been directed on how unique AI models can be utilized for this project.

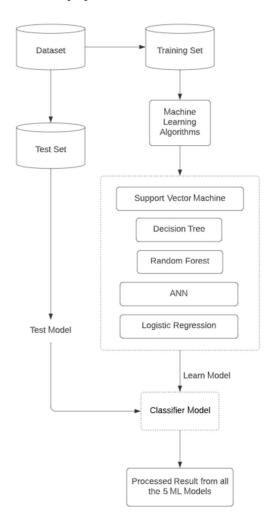


Fig 1 System Architecture

V. PROPOSED SYSTEM

One Hot Encoding method is the most generally utilized procedure which can be applied to encode any straightout factor. In this method, section is made for every one of the particular classifications present in the element, and 1 or 0 is relegated to show the presence of class in the information.

The main part in the wake of applying an order calculation is to approve our model regardless of whether the outcomes and precision are great. In this paper, we use the confusion matrix to evaluate our model.

Both accuracy and review take values in the reach [0, 1]. An inconsistency discovery model is considered accurate when it achieves the following: little accuracy values suggest that the model makes a ton of blunders while expressing odd occasions. Review mirrors the level of model's capacity to distinguish existing irregular occasions. Little review values show that the model frequently stays quiet in situations when it ought to caution peculiar occasions. When comparing various oddity location methods, it's important to have a single overall score that reflects their exhibits. As a result, the F1 measure, which is the concordant mean of accuracy and review, is used. The F1 score is comparable in terms of load correctness and evaluation, with a preference for models that don't behave in an outlandish manner.

Advantages:

- Can be embraced for better forecast in modern applications.
- Have Well-Understood Formal Properties
- Simple versatility
- Proficiently further develop time productivity includes the calculation time and correspondence time
- It is a quick and simple system to perform
- Taking out the tremendous responsibility of customary techniques
- Diminishes speculation mistake

VI. ALGORITHMS USED

A. Logistic Regression (LR)

It is an exclusionary model that is based on the dataset's characteristics. Considering the features X=X 1, X 2, X 3,..., X n (where X 1 X n = Distinct achievement urges), loads W=W 1, W 2, W 3,..., W n, inclination b=b 1, b 2,..., b n, and Classes C=c 1, c 2,..., c n (For our scenario, we got 8 categories) The following is the criterion for back evaluation:

Predicted Value:
$$p(y = C|X; W, b) = \frac{1}{1 + \exp(-W^{transpose}X - b)}$$

B. Support Vector Machine (SVM)

It's an exclusionary framework similar to LR. It's a data assessment model that's been given for characterization, relapse, and anomaly identification. Because of the non-linear nature of the data, SVM is very useful. Considering an input x, a class or label c, and a set of LaGrange multipliers α ; weight vector Θ , the following condition may be used to determine this:

$$\Theta = \sum_{i=1}^{m} \alpha_i c_i x_i$$

The SVM's goal is to improve the associated condition:

$$Maximize_{\alpha_i} \sum_{i=1}^{m} \alpha_i - \sum_{i=1}^{m} \sum_{j=1}^{m} \alpha_i \alpha_j c_i c_j < x_i x_j >$$

 $\langle x_i, x_j \rangle$ is a vector that may be obtained from a variety of sources, including the polynomial kernel, the Radial Basis Function bit, and the Sigmoid Kernel.

C. Decision Tree (DT)

Any hub may utilize DT to compare and contrast various actions based on their merits, expenditures, and likelihood. In essence, it acts as a guide to the probable consequences of a set of interconnected decisions. Typically, a DT begins with a single hub and then branches out into several outputs. Every one of those possibilities leads to a different hub, which then leads to different events. As a consequence, it took on a tree-like shape, giving it a tree-like appearance. Presented a single tree with a parent hub on the left and two children's hubs on the right. Pd, LCd, and RCd information are stored independently in the parent hub, left youngster, and right youngster. Given the number of tests in the parent hub Pn, the number of tests in the left child LC n, and the number of tests in the right kid RC n, and the pollution measure I(data), The goal of DT is to improve the following Information Gain under the following conditions:

Information Gain
$$(P_d, x) = I(P_d, x) - \frac{LC_n}{P_n}I(LC_d) - \frac{RC_n}{P_n}I(RC_d)$$

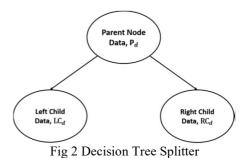
There are three ways to determine Pollution Measure I(data). I G Gini Index, I H Entropy, and I E Classification Error The calculation of different impurity measures is shown in the equations below.

$$I_{H}(n) = -\sum_{i=1}^{c} p(c|n) \log_{2} p(c|n)$$

$$I_{G}(n) = 1 - \sum_{i=1}^{c} p(c|n)^{2}$$

$$I_{E}(n) = 1 - \max \{P(c|n)\}$$

where, The letters c stand for classes or labels, n for any node, and p ($c \mid n$) for the percentage of c to n.



D. Random Forest (RF)

It creates a forest with many different trees to choose from. It's a calculated arrangement that's been controlled. Because of its high speed of execution, it is a very appealing classifier. An RF is made up of many decision trees that predict by averaging the expectations of each component tree. For the most part, it outperforms a single decision tree in terms of precognitive correctness. The more trees in a forest, the stronger it seems to be.

F. Artificial Neural Networks (ANN)

It acts as the basis for a number of deep learning methods. With only a few bits of data, we can build an ANN model. It has a complex structure since it has a significant number of tuning boundaries compared to other classifiers. It also requires a longer commitment than other approaches to improve error. As a result, CUDA programming is used to prepare Neural Network computation occurrences in the Graphics Processing Unit. X = X 1, X 2, X 3,..., X n (where X 1 X n = Distinct achievement urges) is created for every single Neuron Node of ANN. A few random loads, W = W 1, W 2, W 3,..., W n, are introduced to the highlights, along with inclination values, b = b 1, b 2,..., b n. The values are subsequently assigned to non-direct initiation work as a contribution. There are many types of initiating abilities. Some actuation capabilities are listed after Equations. In the scenarios, (I) denotes a single example.

Sigmoid Function:
$$\sigma(z)$$
 or $a(z) = \frac{1}{1 + e^{-z}}$

$$Tanh Funtion: a(z) = \frac{e^z - e^{-z}}{e^z + e^{-z}}$$

$$Rectified \ Linear \ Unit \ (RELU): a(z) = \max \ (0,z)$$

$$Leaky \ RELU: a(z) = \max \ (0.001 * z,z)$$

A softmax work is used to establish the initial predicted value after applying Non-Linear capacity, as demonstrated below:

Predicted Value:
$$\hat{y}^{(i)} = \sigma(W^{transpose}X^{(i)} + b)$$

Finally, the misfortune work is decided using the backpropagation process, angle plummet, and blunder obtained from the misfortune work, and loads of the complete brain network design is revised using the backpropagation procedure, angle plummet, and blunder obtained from the misfortune work. The following condition describes the state of misfortune work:

$$L(\hat{y}^{(i)}, y^{(i)}) = -(y^{(i)}\log(\hat{y}^{(i)}) + (1 - y^{(i)})\log(1 - \hat{y}^{(i)})$$

VII. OBTAINED RESULTS

	precision	recall	f1-score	support
Normal	0.95	0.66	0.78	1178
DoSattack	1.00	0.57	0.73	63
scan	0.98	0.97	0.98	169
malitiousControl	0.99	0.50	0.67	155
malitiousOperation	0.88	0.41	0.56	305 120
spying dataProbing	0.93	1.00	0.00	28
wrongSetUp	0.99	1.00	0.99	69571
accuracy			0.99	71589
macro avg	0.84	0.64	0.71	71589
weighted avg	0.99	0.99	0.99	71589

Tab 3 Evaluation Metrics Calculations for LR

	precision	recall	f1-score	support
Normal	0.96	0.66	0.78	1178
DoSattack	0.00	0.00	0.00	63
scan	0.83	0.06	0.11	169
malitiousControl	1.00	0.21	0.35	155
malitiousOperation	0.00	0.00	0.00	305
spying	0.00	0.00	0.00	120
dataProbing	0.00	0.00	0.00	28
wrongSetUp	0.98	1.00	0.99	69571
accuracy			0.98	71589
macro avg	0.47	0.24	0.28	71589
weighted avg	0.98	0.98	0.98	71589

Tab 4 Evaluation Metrics Calculations for SVM

	precision	recall	f1-score	support
Normal	0.98	0.66	0.79	1178
DoSattack	1.00	1.00	1.00	63
scan	1.00	1.00	1.00	169
malitiousControl	1.00	1.00	1.00	155
malitiousOperation	0.99	1.00	1.00	305
spying	1.00	1.00	1.00	120
dataProbing	1.00	1.00	1.00	28
wrongSetUp	0.99	1.00	1.00	69571
accuracy			0.99	71589
macro avg	1.00	0.96	0.97	71589
weighted avg	0.99	0.99	0.99	71589

Tab 5 Evaluation Metrics Calculations for DT

	precision	recall	f1-score	support
Normal	0.98	0.66	0.79	1178
DoSattack	1.00	1.00	1.00	63
scan	1.00	1.00	1.00	169
malitiousControl	1.00	1.00	1.00	155
malitiousOperation	1.00	1.00	1.00	305
spying	1.00	1.00	1.00	120
dataProbing	1.00	1.00	1.00	28
wrongSetUp	0.99	1.00	1.00	69571
accuracy			0.99	71589
macro avg	1.00	0.96	0.97	71589
weighted avg	0.99	0.99	0.99	71589

Tab 6 Evaluation Metrics Calculations for RF

	precision	recall	f1-score	support
Normal	0.98	0.66	0.79	1178
DoSattack scan	0.99	1.00	1.00	63 169
malitiousControl malitiousOperation	1.00	1.00	1.00	155 305
spying dataProbing	0.98 1.00	1.00	0.99	120 28
wrongSetUp	0.99	1.00	1.00	69571
accuracy			0.99	71589
macro avg weighted avg	0.99 0.99	0.96 0.99	0.97	71589 71589

Tab 7 Evaluation Metrics Calculations for ANN




Fig 3 Confusion Matrix of all the 5 algorithms used

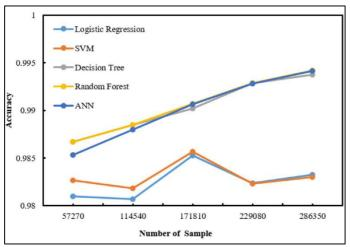


Fig 4 Training Accuracy

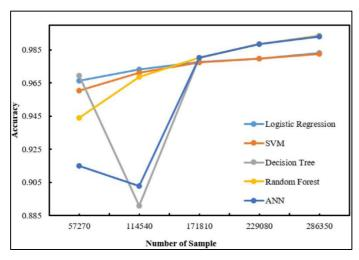


Fig 5 Testing Accuracy

VIII. RESULT

It was shown in the Data Analysis portion that just a few AI techniques were used on the dataset. Every one of these processes was used to conduct five-crease cross-approval on the dataset. After five-overlay cross-approval, the precision results are linked as shown in the tables above. From the crossapproval, it seems that ANN as well as the RF the best in terms of both preparation and testing exactness. Because of the preparation, DT performed similarly to RF and also with that of ANN too. The DT had the highest variances among the approaches due to testing, and performed badly from the outset. In any case, it acted consistently to RF and ANN in the last 3 flips. In terms of preparation, SVM and LR fared poorly compared to other processes. SVM as well as along with LR performed better than other algorithms in the first two overlays. with calculated relapse being the best of them, but they performed worse in the last three folds, according to testing. The tables above provide a variety of assessment metrics for different approaches based on the dataset. DT as well as RF have greater exactness, accuracy, review, and F1 score values than other strategies, as seen in the table above. Even ANN did perform well in terms of evaluation, which was very notable. In any case, ANN was underperformed to that of the performance by DT as well as RF. LR along with the SVM, on the other hand, perform well on our dataset but aren't comparable to other classifiers. Currently, the best improved technique may be discovered by evaluating the disordered lattices of each method. It is generally assumed that RF is the optimum approach for this task based on the con-combination lattices in the disorder grid. The best optimal approach may be discovered by looking at the confusion matrices of each technique. Also based on the given confusion matrices, it can be stated that RF is the optimum strategy for this job.

IX. CONCLUSION AND FUTURE WORK

Since a result of the review's findings, it was recommended that the RF techniques ought to be utilized to resolve attacks on IoT networks using these types of information, as RF predicted all 7 targets more precisely than other methodologies. It also predicted a greater number of tests accurately than other tactics. From the acquired result of all these estimates, it seems that the best method for this inquiry is RF. Consequently, the dataset is analyzed using solely standard AI techniques, and an equivalent evaluation is offered. No new computations are performed on this dataset. Following that, more examination is essential in order to grow a strong recognition calculation. The entire structural design should be given more consideration. Further to that, virtual meteorological data is used in this study. As a result of the constant flow of information, several challenges may arise. On this problem, a more observational study is necessary, focusing on continuous data. Miniature administrations behave differently at different times in the IoT organization, causing variances in the typical manner of acting in IoT benefits, resulting in an anomaly. More investigation is expected to comprehend these concerns from top to bottom. RF outperform the other approaches in this evaluation, with a 99.4 percent accuracy rate. Nonetheless, it's not a given that RF will play out in this manner in the context of massive amounts of data and other complicated concerns. As a result, extra scrutiny will be necessary.

As a component of the suggested approach, the nasty qualities are identified. ML models are utilized in Internet of things. This is the IoT information. it is pre-handled with the guide of example advancement technique. By messing with the construction, each IoT gadget is compensated with ML models. The measure of spamming that has been recognized thus, the models for progress have been refined. IoT hardware working

in a savvy house as we go ahead, will consider meteorological circumstances as well as the climate IoT gadgets more got and dependable.

REFERENCES

- [1] Jaeun Choi and Chunmi Jeon, "Cost-Based Heterogeneous Learning Framework for Real-Time Spam Detection in Social Networks With Expert Decisions" in 2021
- [2] Naveed Hussain , Hamid Turab Mirza , Ibrar Hussain , Faiza Iqbal and Imran Menon, "Spam Review Detection Using the Linguistic and Spammer Behavioral Methods" in 2020
- [3] Xiaoxu Liu , Haoye Lu and Amiya Nayak, "A Spam Transformer Model for SMS Spam Detection" in 2021
- [4] Zhijie Zhang , Rui Hou and Jin Yang, "Detection of Social Network Spam Based on Improved Extreme Learning Machine" in 2020
- [5] Greeshma Lingam, Rashmi Ranjan Rout, D. V. L. N. Somayajulu and Soumya K. Ghosh, "Particle Swarm Optimization on Deep Reinforcement Learning for Detecting Social Spam Bots and Spam-Influential Users in Twitter Network" in 2021
- [6] Asif Karim, Sami Azam, Bharanidharan Shanmugam, Krishnan Kannoorpatti and Mamoun Alazab, "A Comprehensive Survey for Intelligent Spam Email Detection" in 2019
- [7] Xin Tong, Jingya Wang, Changlin Zhang, Runzheng Wang, Zhilin Ge, Wenmao Liu and Zhiyan Zhao, "A Content-Based Chinese Spam Detection Method Using a Capsule Network With Long-Short Attention" in 2021
- [8] Yuan Gao, Maoguo Gong, Yu Xie and A. K. Qin, "An Attention-Based Unsupervised Adversarial Model for Movie Review Spam Detection" in 2021
- [9] Tian Xia, "A Constant Time Complexity Spam Detection Algorithm for Boosting Throughput on Rule-Based Filtering Systems" in 2020
- [10] Aaisha Makkar, Sahil, Neeraj Kumar, Shamim Hossain, Ahmed Ghoneim and Mubarak Alrashoud, "An Efficient Spam Detection Technique for IoT Devices using Machine Learning" in 2019
- [11] Petr Hajek, Aliaksandr Barushka and Michal Munk, "Fake consumer review detection using deep neural networks integrating word embeddings and emotion mining" in 2020
- [12] Naveed Hussain, Hamid Turab Mirza, Ghulam Raool, Ibrar Hussain and Mohammad Kaleem, "Spam Review Detection Techniques: A Systematic Literature Review" in 2019
- [13] Vinayakumar R, M Alazab, Soman KP, Prabaharan P, A Al-Nemrat, S Venkatraman, "Deep Learning Approach for Intelligent Intrusion Detection System" in 2019
- [14] Niddal H. Imam and Vassilios G. Vassilakis, "A Survey of Attacks Against Twitter Spam Detectors in an Adversarial Environment" in 2019
- [15] Azath Mubarakali, Karthik Srinivasan, Reham Mukhalid, Subash C. B. Jaganathan, Ninoslav Marina, "Security challenges in internet of things: Distributed denial of service attack detection using support vector machine-based expert systems" in 2020

- [16] X. Liu, Y. Liu, A. Liu, L.T. Yang, "Defending onoffattacks using light probing messages in smart sensors for industrial communication systems" in 2018
- [17] Z. Allen-Zhu , Z. Qu , P. Richtárik , Y. Yuan , "Even faster accelerated coordinate descent using non-uniform sampling" in 2016
- [18] E. Gelenbe, Y. Yin, "Deep learning with dense random neural networks" in 2017
- [19] O. Brun , Y. Yin , E. Gelenbe , Y.M. Kadioglu , J. Augusto-Gonzalez , M. Ramos, "Deep learning with dense random neural networks for detecting attacks against IoT-connected home environments", in 2018
- [20] M.-O. Pahl, F.-X. Aubet, "All eyes on you: distributed multi-dimensional IoT microservice anomaly detection" in 2018
- [21] C.C. Aggarwal , J. Han , J. Wang , P.S. Yu , "A framework for clustering evolving data streams" in 2003
- [22] A .A . Diro , N. Chilamkurti , "Distributed attack detection scheme using deep learning approach for internet of things" in 2018